

SAW Components

Data Sheet B3668





SAW Components B3668
Low-Loss Filter 1950 MHz

Data Sheet

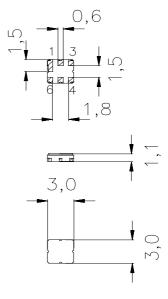
SMD ceramic package **DCC6C**

Features

- Low-loss RF filter for UMTS system
- Usable passband 60 MHz
- lacktriangle No matching network required for operation at 50 Ω
- Ceramic Package for Surface Mounted Technology (SMT)
- RoHS Compliant

Terminals

Ni, gold-plated



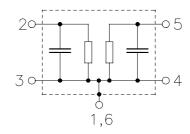
Dimensions in mm, approx. weight 0,037 g

Pin configuration

1, 3 Input ground

5 Output

4, 6 Output ground



Туре	Ordering code	Marking and Package according to	Packing according to		
B3668	B39202-B3668-U410	C61157-A7-A67	F61074-V8168-Z000		

Electrostatic Sensitive Device (ESD)

Maximum ratings

Operable temperature range	Т	-40 / +85	°C	
Storage temperature range	T_{stg}	-40 / +85	°C	
DC voltage	V _{DC}	0	V	
ESD voltage	V_{ESD}	50 ¹⁾	V	Machine Model, 10 pulses
Input power max.				
2080,0 2170,0 MHz	P_{IN}	12	dBm	continuous wave, 85 °C
	P_{IN}	15	dBm	continuous wave, 55 °C

¹⁾ acc. to JESD22-A115A (Machine Model), 10 negative & 10 positive pulses.



SAW Components B3668

Low-Loss Filter 1950 MHz

Data Sheet

Characteristics

Operating temperature range: $T_A = -30 \dots +85 \,^{\circ}C$

Terminating source impedance: $Z_{\rm S} = 50 \ \Omega$ Terminating load impedance: $Z_{\rm L} = 50 \ \Omega$

		min.	typ.	max.	
Nominal frequency		_	1950,0	_	MHz
Maximum insertion attenuation					
1920,0 1980,0 MHz			3,0	3,5	dB
Amplitude ripple (p-p)					
1920,0 1980,0 MHz		_	1,5	2,1	dB
Return loss					
1920,0 1980,0 MHz		8,0	10,0	_	dB
Attenuation	α				
50,0 1400,0 MHz		22,0	25,0		dB
1400,0 1495,0 MHz		25,0	28,0		dB
1495,0 1700,0 MHz		28,0	31,0		dB
1700,0 1870,0 MHz		30,0	34,0		dB
1870,0 1880,0 MHz		20,0 *)	30,0		dB
2000,0 2015,0 MHz		3,5	6,0	_	dB
2015,0 2030,0 MHz		8,0	20,0		dB
2030,0 2050,0 MHz		35,0	45,0		dB
2050,0 2080,0 MHz		33,0	37,0	_	dB
2080,0 2170,0 MHz		30,0	34,0		dB
2170,0 5000,0 MHz		25,0	30,0		dB
5000,0 5800,0 MHz		10,0	12,0		dB
5800,0 6000,0 MHz		8,0	10,0	_	dB
	TC _f				
Temperature coefficient of frequency		_	-35	_	ppm/K

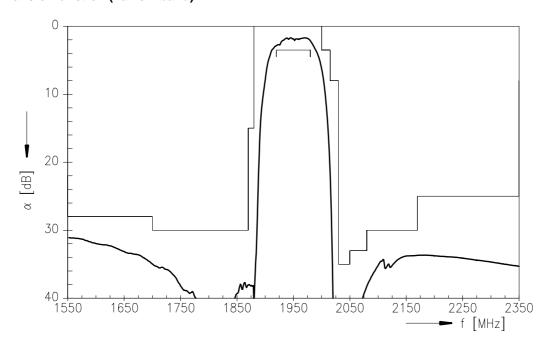
^{*)} min. 15 dB $(T > 45 \,^{\circ}C)$



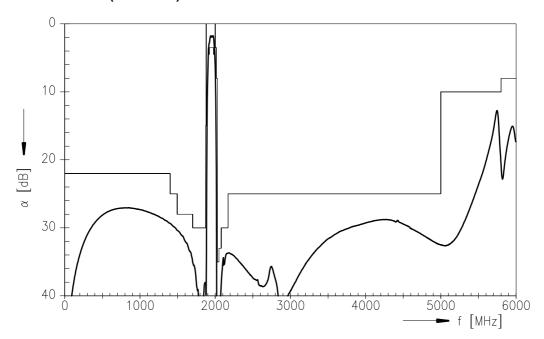
SAW Components B3668
Low-Loss Filter 1950 MHz

Data Sheet

Transfer function (narrow band)



Transfer function (wide band)





SAW Components B3668

Low-Loss Filter 1950 MHz

Data Sheet

Published by EPCOS AG Surface Acoustic Wave Components Division, SAW COM WT PD P.O. Box 80 17 09, 81617 Munich, GERMANY

© EPCOS AG 2006. Reproduction, publication and dissemination of this brochure and the information contained therein without EPCOS' prior express consent is prohibited.

Purchase orders are subject to the General Conditions for the Supply of Products and Services of the Electrical and Electronics Industry recommended by the ZVEI (German Electrical and Electronic Manufacturers' Association), unless otherwise agreed.

This brochure replaces the previous edition.

For questions on technology, prices and delivery please contact the Sales Offices of EPCOS AG or the international Representatives.

Due to technical requirements components may contain dangerous substances. For information on the type in question please also contact one of our Sales Offices.