

Features

- . High Flux Output.
- . Designed for High Current Operation.
- . Low Thermal Resistance Rth(junction to lead):120°C/W
- . Low Profile.
- . Packaged in Tubes for Use with Automatic Insertion Equipment.
- .The product itself will remain within RoHS compliant version.
- . Viewing angle 24×54 degree
- . ESD-withstand voltage: up to 4KV



Descriptions

This revolutionary package design allows the light designer to reduce the number of LEDs required and provide a more uniform and unique illuminated appearance than with other LED solutions. This is possible through the efficient optical package design and high-current capabilities.

The low profile package can be easily coupled with reflectors or lenses to efficiently distribute light and provide the desired light appearance.

Applications

- . Automotive Lighting
- . Electronic Signs and Signals
- . Special Lighting application

Device Selection Guide

	C		
PART NO.	Material	Emitted Color	Lens Color
37-05/G4C-AQSB	InGaN	Brilliant Green	Water Clear

Everlight Electronics Co., Ltd. http://www.everlight.com Rev 1 Page: 1 of 7

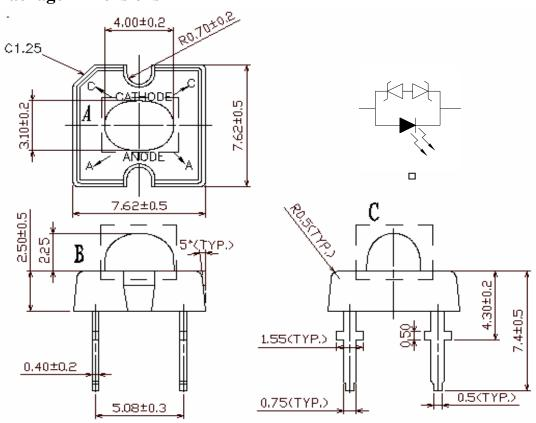
Device number: DLE-307-006 Established date: 12-18-2006 Established by: Jim Lin



Technical Data Sheet POWER LED

37-05/G4C-AQSB

Package Dimensions



Absolute Maximum Ratings (Ta=25°C)

Parameter	Symbol	Rating	Units
Continuous Forward Current	I_{F}	30	mA
Peak Forward Current(Duty 1/10 @ 1KHZ)	I_{FP}	100	mA
Reverse Voltage	V_R	5	V
Operating Temperature	T_{opr}	-40 ~ +85	$^{\circ}\!\mathbb{C}$
Storage Temperature	T_{stg}	-40 ~ +100	$^{\circ}\!\mathbb{C}$
Soldering Temperature(T=5 sec)	T_{sol}	260 ± 5	$^{\circ}\!\mathbb{C}$
LED Junction Temperature	T_{j}	125	$^{\circ}$
Power Dissipation	P_d	100	mW
Zener Reverse Current	Iz	100	mA
Electrostatic Discharge	ESD	4000	V

Everlight Electronics Co., Ltd.
Device number: DLE-307-006

 $http: \hspace{-0.05cm} \ \ \hspace{-0.05cm} \backslash www.everlight.com$

Established date: 12-18-2006

Rev 1

Page: 2 of 7



Technical Data Sheet POWER LED

37-05/G4C-AQSB

Electro-Optical Characteristics (Ta=25°C)

Parameter	Symbol	Min.	Тур.	Max.	Condition	Unit
Total Flux	Фv	3600	4500	7150	I _F =30mA	mlm
Viewing Angle	2 0 1/2		24 × 54		I _F =30mA	deg
Peak Wavelength	λр		518		I _F =20mA	nm
Dominant Wavelength	λd	520	525	532	I _F =20mA	nm
Spectrum Radiation Bandwidth	Δλ		36		I _F =20mA	nm
Forward Voltage	VF	3.0	3.5	4.0	I _F =30mA	V
Zener Reverse Voltage	Vz			10	Iz=5mA	V

Rank

37-05/G4C-AQSB

(1)

(2)

(3)

	(1) VF(V))	(2) $\lambda d(nm)$		$(3)\Phi v(mlm)$			
Bin	Min	Max	Bin	Min	Max	Bin	Min	Max
1	3.00	3.20	3	520	524	Q	3600	4500
2	3.20	3.40	4	524	528	R	4500	5650
3	3.40	3.60	5	528	532	S	5650	7150
4	3.60	3.80						
5	3.80	4.00						

Everlight Electronics Co., Ltd.

Device number: DLE-307-006

http:\\www.everlight.com

Established date: 12-18-2006

Rev 1

Page: 3 of 7

^{*}Measurement Uncertainty of Forward Voltage : $\pm 0.1 V$

^{*}Measurement Uncertainty of Luminous Intensity: ±15%

^{*}Measurement Uncertainty of Dominant Wavelength ±1.0nm



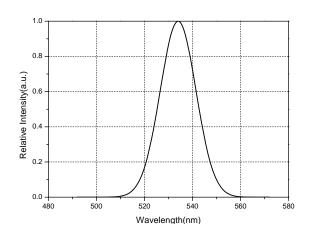
Technical Data Sheet POWER LED

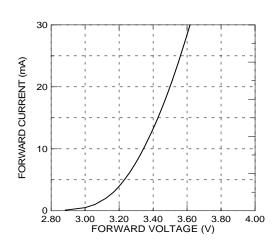
37-05/G4C-AQSB

Typical Electro-Optical Characteristics Curves

Relative Intensity vs. Wavelength

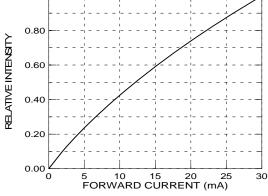
Forward Current vs. Forward Voltage



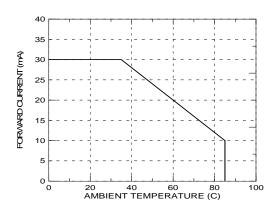


Relative Intensity vs. Forward Current

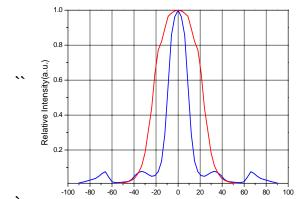
1.00



Forward Current vs. Ambient Temp.

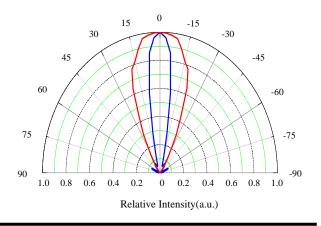


Relative Intensity vs. Angle Displacement



Viewing angle(degree)

Relative Intensity vs. Off Axis Angle



Everlight Electronics Co., Ltd.

Device number: DLE-307-006

http:\\www.everlight.com

Established date: 12-18-2006

Rev 1

Page: 4 of 7



Packing Quantity Specification

- (1) 60 pcs/1 tube, 30 tubes/1 small inside box, 12 small inside boxes/1 outside box.
- (2) 60 pcs/1 tube, 105 tubes/1 big inside box, 8 big inside boxes/1 outside box.

Label Form Specification

CPN: Customer's Production Number

P/N : Production Number QTY: Packing Quantity

CAT: Forward Voltage, Wavelength and Flux

HUE: Space REF: Reference

LOT No: Lot Number

MADE IN TAIWAN: Production Place

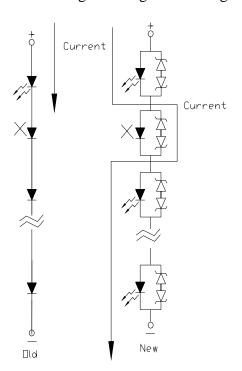
Everlight Electronics Co., Ltd. http:\\www.everlight.com Rev 1 Page: 5 of 7

Device number: DLE-307-006 Established date: 12-18-2006 Established by: Jim Lin



Notes

- 1. Above specification may be changed without notice. EVERLIGHT will reserve authority on material change for above specification.
- 2. When using this product, please observe the absolute maximum ratings and the instructions for using outlined in these specification sheets. EVERLIGHT assumes no responsibility for any damage resulting from use of the product which does not comply with the absolute maximum ratings and the instructions included in these specification sheets.
- These specification sheets include materials protected under copyright of EVERLIGHT corporation. Please don't reproduce or cause anyone to reproduce them without EVERLIGHT's consent.
- 4. Below the zener reference voltage Vz, all the current flows through LED and as the voltage rises to Vz, the zener diode "breakdown." If the voltage tries to rise above Vz current flows through the zener branch to keep the voltage at exactly Vz.
- 5. When the LED is connected using serial circuit, if either piece of LED is no light up but current can't flow through causing others to light down. In new design, the LED is parallel with zener diode. if either piece of LED is no light up but current can flow through causing others to light.



6. Soldering Condition

Everlight Electronics Co., Ltd.

Device number: DLE-307-006

http:\\www.everlight.com Established date: 12-18-2006 Rev 1 Page: 6 of 7



Careful attention should be paid during soldering. When soldering, leave more then 3mm from solder joint to case, and soldering beyond the base of the tie bar is recommended.

Avoiding applying any stress to the lead frame while the LEDs are at high temperature particularly when soldering.

Recommended soldering conditions:

Hand Soldering		DIP Soldering		
Temp. at tip of iron	400°C Max. (30W Max.)	Preheat temp.	100°C Max. (60 sec Max.)	
Soldering time	3 sec Max.	Bath temp.	265 Max.	
Distance	3mm Min.(From solder joint	Bath time.	5 sec Max.	
	to case)			
		Distance	3mm Min.	

EVERLIGHT ELECTRONICS CO., LTD.

Office: No 25, Lane 76, Sec 3, Chung Yang Rd, Tucheng, Taipei 236, Taiwan, R.O.C Tel: 886-2-2267-2000, 2267-9936

Fax: 886-2267-6244, 2267-6189, 2267-6306

http:\\www.everlight.com

Everlight Electronics Co., Ltd. http:\\www.everlight.com Rev 1 Page: 7 of 7

Device number: DLE-307-006 Established date: 12-18-2006 Established by: Jim Lin