FR151 THRU FR157

FAST SWITCHING PLASTIC RECTIFIER

VOLTAGE:50 TO 1000V CURRENT: 1.5A

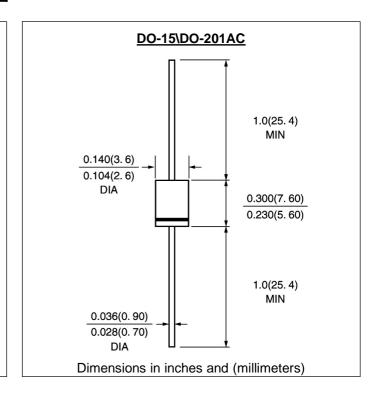


FEATURE

Molded case feature for auto insertion
High current capability
Low leakage current
High surge capability
High temperature soldering guaranteed
250°C/10sec/0.375"lead length at 5 lbs tension
Fast switching for high efficiency

MECHANICAL DATA

Terminal:Plated axial leads solderable per
MIL-STD 202E, method 208C
Case:Molded with UL-94 Class V-0 recognized Flame
Retardant Epoxy
Polarity:color band denotes cathode
Mounting position:any



MAXIMUM RATINGS AND ELECTRICAL CHARACTERISTICS

(single-phase, half -wave, 60HZ, resistive or inductive load rating at 25°C, unless otherwise stated)

	SYMBOL	FR	FR	FR	FR	FR	FR	FR	units
		151	152	153	154	155	156	157	
Maximum Recurrent Peak Reverse Voltage	Vrrm	50	100	200	400	600	800	1000	V
Maximum RMS Voltage	Vrms	35	70	140	280	420	560	700	V
Maximum DC blocking Voltage	Vdc	50	100	200	400	600	800	1000	V
Maximum Average Forward Rectified Current 3/8"lead length at Ta =75°C	If(av)	1.5							Α
Peak Forward Surge Current 8.3ms single half sine-wave superimposed on rated load	Ifsm	60.0							А
Maximum Forward Voltage at rated Forward Current and 25°C	Vf	1.3						V	
Maximum DC Reverse Current Ta =25°C at rated DC blocking voltage	Ir	5.0							μА
Maximum Reverse Recovery Time (Note 1)	Trr	150			250	500		nS	
Typical Junction Capacitance (Note 2)	Cj	40.0							pF
Typical Thermal Resistance (Note 3)	R(ja)	40.0							°C/W
Storage and Operating Junction Temperature	Tstg,Tj	-50 to +150							°C

Note:

- 1. Reverse Recovery Condition If =0.5A, Ir =1.0A, Irr =0.25A
- 2. Measured at 1.0 MHz and applied reverse voltage of 4.0Vdc
- 3. Thermal Resistance from Junction to Ambient at 0.375"lead length, P.C. Board Mounted

Rev.A4 www.gulfsemi.com

RATINGS AND CHARACTERISTIC CURVES FR151 THRU FR157

FIG. 1 - TYPICAL FORWARD CURRENT **DERATING CURVE** AVERAGE FORWARD CURRENT, (A) 2.5 2.0 1.5 1.0 Single Phase Half Wave 60Hz .5 Resistive or Inductive Load 0 0 25 50 75 100 125 150

FIG. 3 - TYPICAL INSTANTANEOUS FORWARD CHARACTERISTICS

AMBIENT TEMPERATURE, (°C)

175

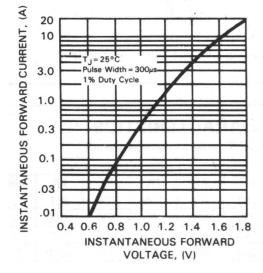


FIG. 2 - MAXIMUM NON-REPETITI FORWARD SURGE CURRENT

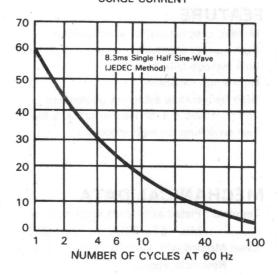
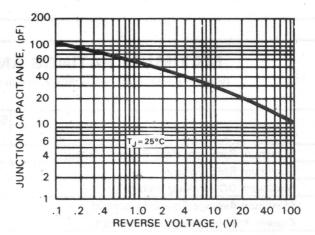


FIG. 4 - TYPICAL JUNCTION CAPACITANCE



1 Rev.A4 www.gulfsemi.com