

### FFP04H60S

#### **Features**

- High Speed Switching,  $t_{rr} < 45$ ns @  $I_F = 4A$
- High Reverse Voltage and High Reliability
- Low Forward Voltage, VF < 2.1V @ 4A
- · RoHS compliant

### **Applications**

- · General Purpose
- Switching Mode Power Supply
- Free-wheeling diode for motor application
- · Power switching circuits



### 4A, 600V Hyperfast 2 Rectifier

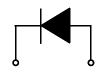
The FFP04H60S is a hyperfast 2 rectifier and silicon nitride passivated ion-implanted epitaxial planar construction.

This device is intended for use as freewheeling/clamping rectifiers in a variety of switching power supplies and other power switching applications. Its low stored charge and hyperfast soft recovery minimize ringing and electrical noise in many power switching circuits reducing power loss in the switching transistors





2. Anode



1. Cathode 2. Anode

### Absolute Maximum Ratings T<sub>C</sub> = 25°C unless otherwise noted\*

Symbol	Parameter	Ratings	Units
$V_{RRM}$	Peak Repetitive Reverse Voltage	600	V
$V_{RWM}$	Working Peak Reverse Voltage	600	V
$V_R$	DC Blocking Voltage	600	V
I <sub>F(AV)</sub>	Average Rectified Forward Current @ T <sub>C</sub> = 135°C	4	Α
I <sub>FSM</sub>	Non-repetitive Peak Surge Current 60Hz Single Half-Sine Wave	40	А
T <sub>J</sub> , T <sub>STG</sub>	Operating Junction and Storage Temperature	-65 to +150	°C

<sup>\*</sup>Drain current limited by maximum junction temperature

#### **Thermal Characteristics**

Symbol	Parameter	Ratings	Units
$R_{\theta JC}$	Maximum Thermal Resistance, Junction to Case	2.55	°C/W

#### Package Marking and Ordering Information

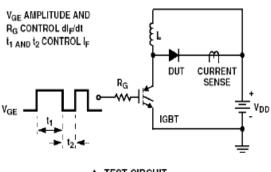
Device Marking	Device	Package	Reel Size	Tape Width	Quantity
F04H60S	FFP04H60STU	TO-220-2L	-	-	50

## **Electrical Characteristics** $T_C = 25^{\circ}C$ unless otherwise noted

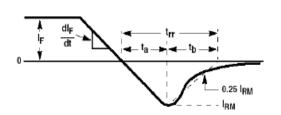
Symbol	Parameter		Min.	Тур.	Max.	Units
V <sub>FM</sub> 1	I <sub>F</sub> = 4A	$T_{\rm C} = 25^{\rm o}{\rm C}$ $T_{\rm C} = 125^{\rm o}{\rm C}$	-	-	2.1 1.7	V
	I <sub>F</sub> = 4A	•	-	-	1.7	
11-1-1	$V_{R} = 600V$ $V_{R} = 600V$	$T_C = 25^{\circ}C$ $T_C = 125^{\circ}C$	-	-	200	μΑ
t <sub>rr</sub>	$(I_F = 1A, di/dt = 100A/\mu s, V_R = 30V)$ $(I_F = 4A, di/dt = 100A/\mu s, V_C = 390V)$	T <sub>C</sub> = 25°C	-	21 33	35 45	ns
I <sub>rr</sub> Q <sub>rr</sub>	$(I_F = 4A, di/dt = 100A/\mu s, V_R = 390V)$	T <sub>C</sub> = 25°C		1.9 31		A nC
W <sub>AVL</sub>	Avalanche Energy ( L = 40mH)	•	4	-	-	mJ

Notes: 1: Pulse: Test Pulse width =  $300\mu s$ , Duty Cycle = 2%

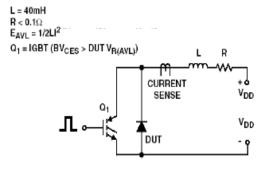
### **Test Circuit and Waveforms**



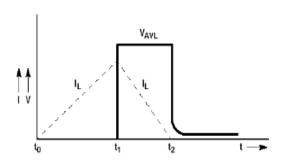
t<sub>rr</sub> TEST CIRCUIT



trr WAVEFORMS AND DEFINITIONS



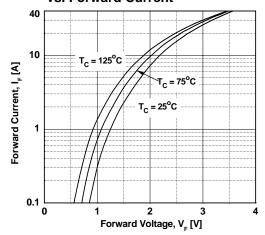




AVALANCHE CURRENT AND VOLTAGE WAVEFORMS

### **Typical Performance Characteristics**

Figure 1. Typical Forward Voltage Drop vs. Forward Current



**Figure 3.Typical Junction Capacitance** 

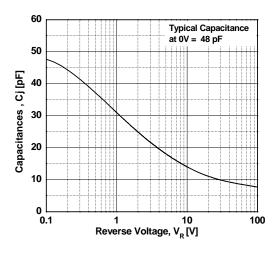


Figure 5. Typical Reverse Recovery Current vs. di/dt

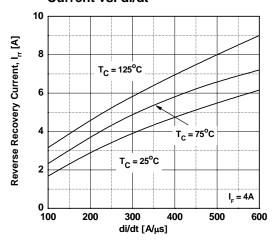


Figure 2. Typical Reverse Current vs. Reverse Voltage

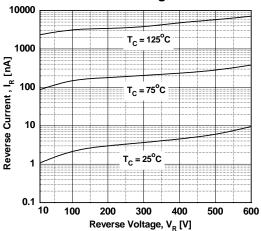
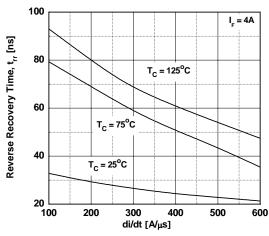
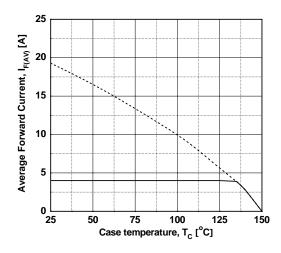


Figure 4. Typical Reverse Recovery Time vs. di/dt

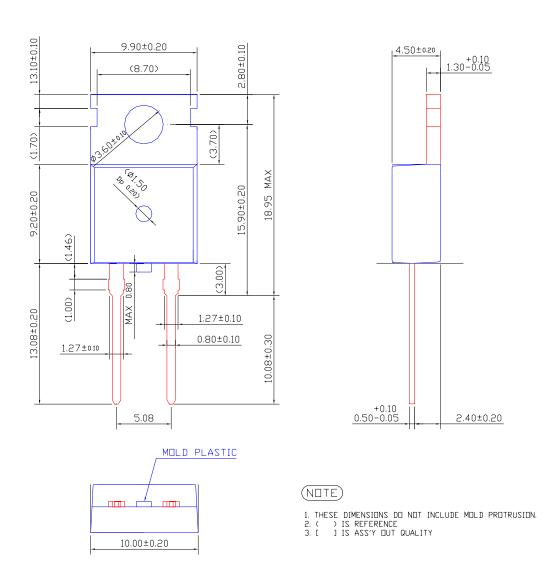


**Figure 6. Forward Current Derating Curve** 



### **Mechanical Dimensions**

# TO-220-2L



Dimensions in Millimeters





#### **TRADEMARKS**

The following includes registered and unregistered trademarks and service marks, owned by Fairchild Semiconductor and/or its global subsidiaries, and is not intended to be an exhaustive list of all such trademarks.

ACEx<sup>®</sup>
Build it Now™
CorePLUS™
CROSSVOLT™
CTL™

Current Transfer Logic™ EcoSPARK®

EZSWITCH™ \*

Fairchild<sup>®</sup>
Fairchild Semiconductor<sup>®</sup>

FACT Quiet Series™
FACT®
FAST®
FastvCore™
FlashWriter®

FPS™ FRFET®

Global Power Resource<sup>SM</sup>

Green FPS™

Green FPS $^{\text{\tiny TM}}$  e-Series $^{\text{\tiny TM}}$ 

GTO™
i-Lo™
IntelliMAX™
ISOPLANAR™
MegaBuck™
MICROCOUPLER™
MicroFET™

MicroPak™ MillerDrive™ Motion-SPM™ OPTOLOGIC® OPTOPLANAR® PDP-SPM<sup>™</sup> Power220<sup>®</sup> Power247<sup>®</sup> POWEREDGE<sup>®</sup> Power-SPM<sup>™</sup> PowerTrench<sup>®</sup>

Programmable Active Droop™

QFET<sup>©</sup> QS™

QT Optoelectronics™ Quiet Series™ RapidConfigure™ SMART START™ SPM®

STEALTH™
SuperFET™
SuperSOT™-3
SuperSOT™-6
SuperSOT™-8

SyncFET™

SYSTEM®

GENERAL

The Power Franchise®

Franchise
TinyBoost™
TinyBuck™
TinyLogic®
TINYOPTO™
TinyPower™
TinyPower™
TinyPWM™
TinyWire™
µSerDes™
UHC®

UHC<sup>™</sup>
Ultra FRFET<sup>™</sup>
UniFET<sup>™</sup>
VCX<sup>™</sup>

\* EZSWITCH™ and FlashWriter® are trademarks of System General Corporation, used under license by Fairchild Semiconductor.

#### DISCLAIMER

FAIRCHILD SEMICONDUCTOR RESERVES THE RIGHT TO MAKE CHANGES WITHOUT FURTHER NOTICE TO ANY PRODUCTS HEREIN TO IMPROVE RELIABILITY, FUNCTION, OR DESIGN. FAIRCHILD DOES NOT ASSUME ANY LIABILITY ARISING OUT OF THE APPLICATION OR USE OF ANY PRODUCT OR CIRCUIT DESCRIBED HEREIN; NEITHER DOES IT CONVEY ANY LICENSE UNDER ITS PATENT RIGHTS, NOR THE RIGHTS OF OTHERS. THESE SPECIFICATIONS DO NOT EXPAND THE TERMS OF FAIRCHILD'S WORLDWIDE TERMS AND CONDITIONS, SPECIFICALLY THE WARRANTY THEREIN, WHICH COVERS THESE PRODUCTS.

#### LIFE SUPPORT POLICY

FAIRCHILD'S PRODUCTS ARE NOT AUTHORIZED FOR USE AS CRITICAL COMPONENTS IN LIFE SUPPORT DEVICES OR SYSTEMS WITHOUT THE EXPRESS WRITTEN APPROVAL OF FAIRCHILD SEMICONDUCTOR CORPORATION.

#### As used herein:

- Life support devices or systems are devices or systems which, (a) are intended for surgical implant into the body or (b) support or sustain life, and (c) whose failure to perform when properly used in accordance with instructions for use provided in the labeling, can be reasonably expected to result in a significant injury of the user.
- A critical component in any component of a life support, device, or system whose failure to perform can be reasonably expected to cause the failure of the life support device or system, or to affect its safety or effectiveness.

#### **PRODUCT STATUS DEFINITIONS**

#### **Definition of Terms**

Datasheet Identification	Product Status	Definition		
Advance Information	Formative or In Design	This datasheet contains the design specifications for product development. Specifications may change in any manner without notice.		
Preliminary	First Production	This datasheet contains preliminary data; supplementary data will be published at a later date. Fairchild Semiconductor reserves the right to make changes at any time without notice to improve design.		
No Identification Needed	Full Production	This datasheet contains final specifications. Fairchild Semiconductor reserves the right to make changes at any time without notice to improve the design.		
Obsolete	Not In Production	This datasheet contains specifications on a product that has been discontinued by Fairchild Semiconductor. The datasheet is printed for reference information only.		

Rev. I32