
SKa 3



Axial Lead Diode

Avalanche Diode

SKa 3

Features

- Avalanche type reverse characteristic
- Transient voltage proof within specified limits
- Taped for automatic insertion
- Available with formed leads on request
- Plastic material used carries Underwriter Laboratories flammability classification 94V-0

Typical Applications

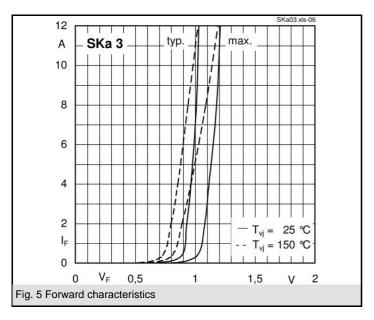
- DC supply for magnetes or solenoids (brakes, valves etc.)
- Series connections for high voltage applications (dust precipitators)

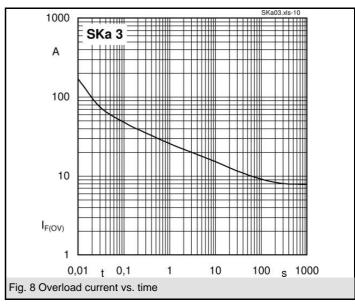
V _{(BR)min}	I _{FRMS} = 6,7 A (maximum value for continuous operation)	C _{max}	R _{min}
V	I _{FAV} = 3 A (sin. 180; T _r = 90 °C)	μF	Ω
1300	SKa 3/13	1600	2
1700	SKa 3/17	800	4

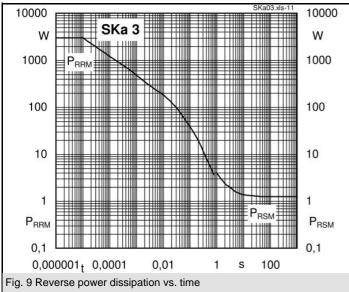
Symbol	Conditions	Values	Units
I _{FAV}	$T_r = 85 ^{\circ}\text{C}$; L = 10 mm; sin. 180	3,3	Α
I _{FAV}	$T_a = 45 ^{\circ}\text{C}; \text{ PCB } 50 \text{x} 50 \text{mm}$	1,8	Α
I _{FSM}	T _{vi} = 25 °C; 10 ms	180	Α
	$T_{vi} = 150 ^{\circ}\text{C}; 10 \text{ms}$	150	Α
i²t	T _{vj} = 25 °C; 8,3 10 ms	162	A²s
	T _{vj} = 150 °C; 8,3 10 ms	112,5	A²s
V _F	T _{vi} = 25 °C; I _F = 10 A	max. 1,2	V
V _(TO)	T _{vi} = 150 °C	0,85	V
r _T	T _{vi} = 150 °C	30	mΩ
I_{RD}	$T_{vj} = 150 ^{\circ}\text{C}; V_{RD} = V_{(BR)min}$	max. 600	μA
P _{RSM}	T_{vj} = 150 °C; t_p = 10 µs	1,8	kW
R _{th(j-r)}	L = 10 mm	18	K/W
R _{th(j-a)}	PCB 50 x 50 mm	60	K/W
T_{vj}		- 40 + 150	°C
T _{stg}		- 40 + 150	°C
T _{sold}	max. 10 s; L > 9 mm	250	°C
V _{isol}		-	V~
a		5 * 9,81	m/s²
m	approx.	1	g
Case	1500 diodes per reel	E 34	

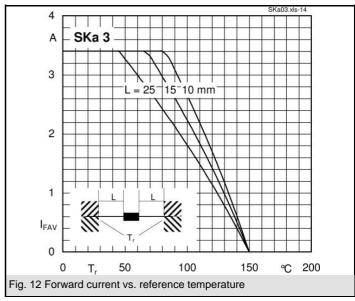


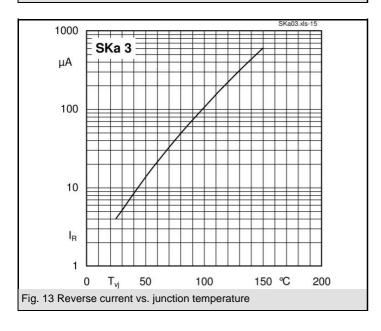
www.DataSheet4U.com

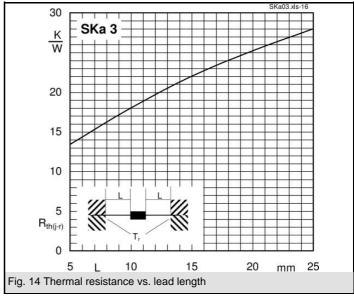


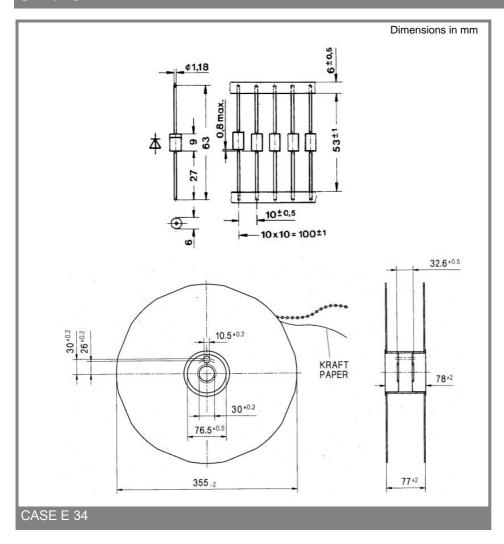












This technical information specifies semiconductor devices but promises no characteristics. No warranty or guarantee expressed or implied is made regarding delivery, performance or suitability.