

## TND010F

## Lamp-, solenoid-, and motor-driving Applications

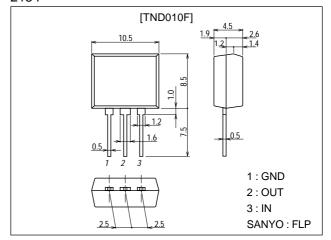
#### **Features**

- · N-channel MOSFET built in.
- · Overheat protection.
- · Overcurrent protection.
- $\cdot \ Overvoltage \ protection.$

## **Package Dimensions**

unit:mm

2154



## **Specifications**

#### **Absolute Maximum Ratings** at $Ta = 25^{\circ}C$

Parameter	Symbol	Conditions	Ratings	Unit
Drain-to-Source Voltage	V <sub>DS</sub> (DC)		50	V
Output Current (Average)	I <sub>O</sub> (DC)		1.5	А
Input Voltage	VIN		-0.3 to +10	V
Allowable Power Dissipation	PD		1.5	W
Operating Temperature	Topr		-40 to +150	°C
Junction Temperature	Tj		150	°C
Storage Temperature	Tstg		-55 to +150	°C

#### **Electrical Characteristics** at Ta = 25°C

Parameter	Symbol	Conditions	Ratings			Unit
	Symbol		min	typ	max	Offic
Drain-to-Source Clamp Voltage	V <sub>DS</sub> clamp	V <sub>IN</sub> =0, I <sub>O</sub> =1mA	50			V
Output-OFF Current	I <sub>DSS</sub> (1)	V <sub>IN</sub> =0, V <sub>DS</sub> =50V			100	μΑ
	I <sub>DSS</sub> (2)	V <sub>IN</sub> =0, V <sub>DS</sub> =12V			10	μΑ
Input Threshold Voltage	V <sub>IN</sub> (th)	V <sub>DS</sub> =5V, I <sub>O</sub> =1mA	1.0		2.5	V
Drain-to-Source ON Resistance	R <sub>DS</sub> (on)	V <sub>IN</sub> =5V, I <sub>O</sub> =1A			0.2	Ω

Continued on next page.

- Any and all SANYO products described or contained herein do not have specifications that can handle applications that require extremely high levels of reliability, such as life-support systems, aircraft's control systems, or other applications whose failure can be reasonably expected to result in serious physical and/or material damage. Consult with your SANYO representative nearest you before using any SANYO products described or contained herein in such applications.
- SANYO assumes no responsibility for equipment failures that result from using products at values that exceed, even momentarily, rated values (such as maximum ratings, operating condition ranges,or other parameters) listed in products specifications of any and all SANYO products described or contained herein.

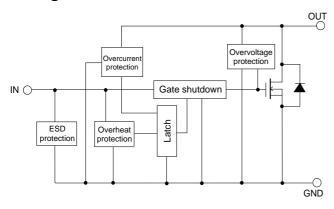
#### Continued from preceding page.

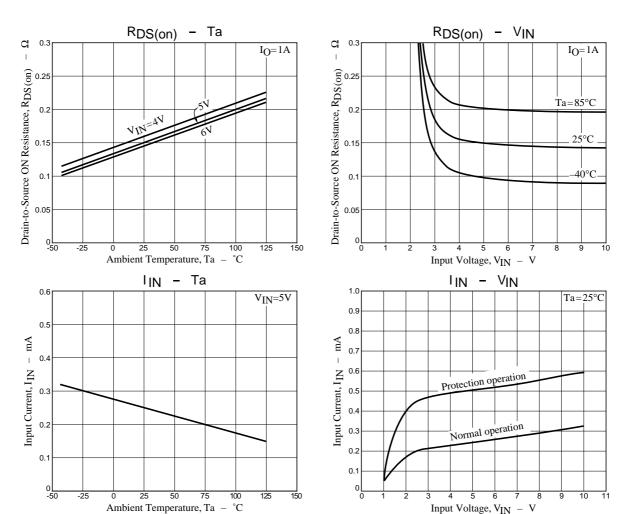
Parameter	Symbol	Conditions	Ratings			Unit
			min	typ	max	Offic
Output-ON Input Current	I <sub>IN</sub>	V <sub>IN</sub> =5V		0.25	0.6	mA
Overheat Detecting Temperature	Tj(sd)	V <sub>IN</sub> =5V, I <sub>O</sub> =1A	155	165		°C
Overcurrent Detecting Current	ls	V <sub>IN</sub> =5V	1.5	2	2.5	Α
Input Clamp Voltage	V <sub>IN</sub> clamp	I <sub>IN</sub> =5mA	10			V

#### \*Note:

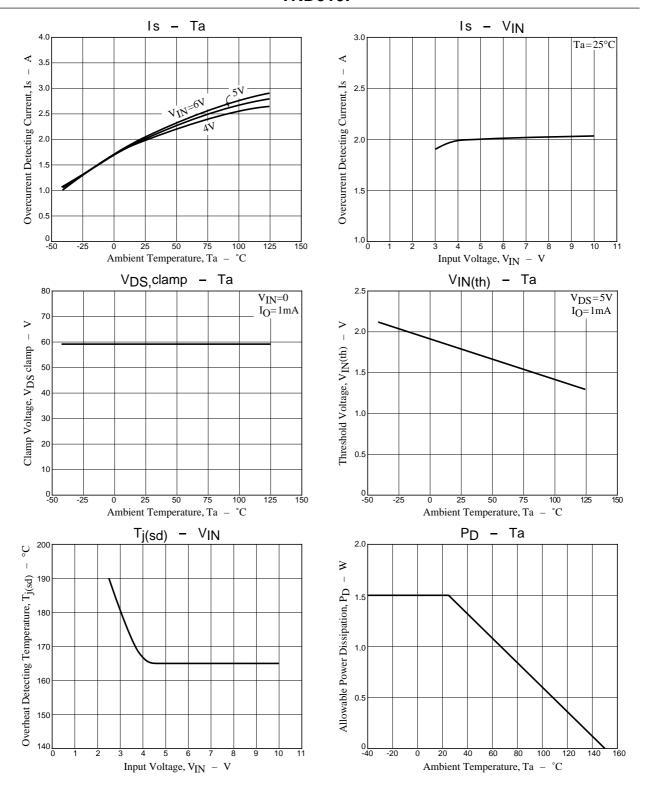
- 1.Shutdown state will be kept after overheat and overcurrent protections operation and the system will be reset when the input voltage goes to or below the reset voltage (1.0V).
- 2. Overheat detecting temperature value is not a guarantee value but for reference only.

## **Block Diagram**



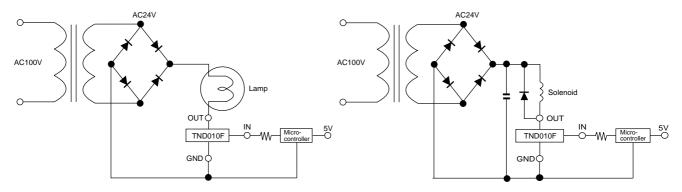


## **TND010F**



## **Sample Application Circuit**

# Another Sample Application Circuit (solenoid drive)



### **Operation Description**

- 1. The output power MOSFET will be turned on when the input voltage exceeds the input threshold voltage (5V is recommended), and then the lamp will be turned on by the current flowing to the lamp. Conversely, the output power MOSFET will be turned off when the input voltage goes below the input threshold voltage, and then the lamp will be turned off.
- 2. The internal overcurrent protection function shuts down the output power MOSFET when output current of at least the overcurrent detecting current value flows at load short. Besides, if the device temperature exceeds the allowable power dissipation, overheat protection function protects the power switch from being broken down by shutting down the MOSFET when Tj comes to 165°C (typical).
- 3.Shutdown state will be kept after overheat and overcurrent protections operation and the system will be reset when the input voltage goes to or below the reset voltage (1.0V).
- 4.As an example of application circuit, DC voltage can also be controlled as a solenoid drive.
  - Specifications of any and all SANYO products described or contained herein stipulate the performance, characteristics, and functions of the described products in the independent state, and are not guarantees of the performance, characteristics, and functions of the described products as mounted in the customer's products or equipment. To verify symptoms and states that cannot be evaluated in an independent device, the customer should always evaluate and test devices mounted in the customer's products or equipment.
  - SANYO Electric Co., Ltd. strives to supply high-quality high-reliability products. However, any and all semiconductor products fail with some probability. It is possible that these probabilistic failures could give rise to accidents or events that could endanger human lives, that could give rise to smoke or fire, or that could cause damage to other property. When designing equipment, adopt safety measures so that these kinds of accidents or events cannot occur. Such measures include but are not limited to protective circuits and error prevention circuits for safe design, redundant design, and structural design.
  - In the event that any or all SANYO products(including technical data, services) described or contained herein are controlled under any of applicable local export control laws and regulations, such products must not be exported without obtaining the export license from the authorities concerned in accordance with the above law.
  - No part of this publication may be reproduced or transmitted in any form or by any means, electronic or mechanical, including photocopying and recording, or any information storage or retrieval system, or otherwise, without the prior written permission of SANYO Electric Co., Ltd.
  - Any and all information described or contained herein are subject to change without notice due to product/technology improvement, etc. When designing equipment, refer to the "Delivery Specification" for the SANYO product that you intend to use.
  - Information (including circuit diagrams and circuit parameters) herein is for example only; it is not guaranteed for volume production. SANYO believes information herein is accurate and reliable, but no guarantees are made or implied regarding its use or any infringements of intellectual property rights or other rights of third parties.

This catalog provides information as of January, 2001. Specifications and information herein are subject to change without notice.