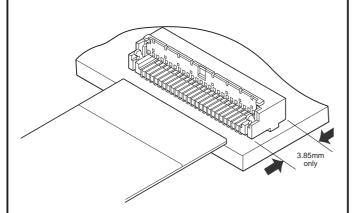


# FXS CONNECTOR



# 0.3mm pitch/Connectors for FPC



Space saving flip lock type connector, with 1.8mm height and 3.85mm depth.

- Space saving design
- Rotating cover structure
- Locking structure

# Specifications -

Current rating: 0.2A AC, DC
Voltage rating: 50V AC, DC
Temperature range: -25°C to +85°C

(including temperature rise in applying

electrical current)

• Contact resistance: Initial value/50m  $\Omega$  max.

After environmental testing/50m  $\Omega$  max.

(variation from initial value)

Insulation resistance: 500M Ω min.
 Withstanding voltage: 200V AC/minute
 Applicable FPC: Conductor pitch/0.3mm
 <0.6mm pitch staggered>

Conductor width/0.3mm

Mating part thickness/0.2±0.03mm Note: FPC to be actually used should be checked for applicability.

\* RoHS compliant products are published.

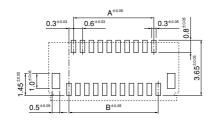
- \* Refer to "General Instruction and Notice when using Terminals and Connectors" at the end of this catalog.
- \* Contact JST for details.

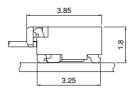
#### Standards -

Recognized E60389

⑥ Certified LR20812

## PC board layout (viewed from component side) and Assembly layout



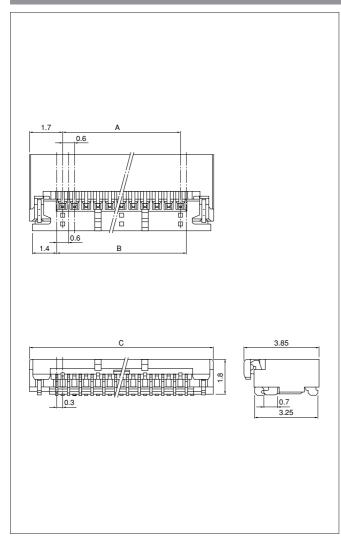


Note: 1. Tolerances are non-cumulative: ±0.03mm for all centers.

The dimensions above should serve as a guideline. Contact JST for details.

# **FXS CONNECTOR**

#### Connector



#### Gold-plated

Circuits	Model No.		Q'ty /		
		А	В	С	reel
15	15FXS-RSM1-G-TF(B)	3.6	4.2	7.0	2,500
19	19FXS-RSM1-G-TF(B)	4.8	5.4	8.2	2,500
21	21FXS-RSM1-G-TF(B)	5.4	6.0	8.8	2,500
25	25FXS-RSM1-G-TF(B)	6.6	7.2	10.0	2,500
33	33FXS-RSM1-G-TF(B)	9.0	9.6	12.4	2,500
45	45FXS-RSM1-G-TF(B)	12.6	13.2	16.0	2,500
51	51FXS-RSM1-G-TF(B)	14.4	15.0	17.8	2,500

#### Material and Finish

Contact: Copper alloy, nickel-undercoated, gold-plated Housing: Heat resisting resin, UL94V-0 Solder tab: Copper alloy, copper-undercoated, tin-plated (reflow treatment) Cover: Heat resisting resin, UL94V-0 Reinforcing pin: KOVAR Rotary pin: KOVAR

RoHS compliance This product displays (LF)(SN) on a label.

#### Tin-plated

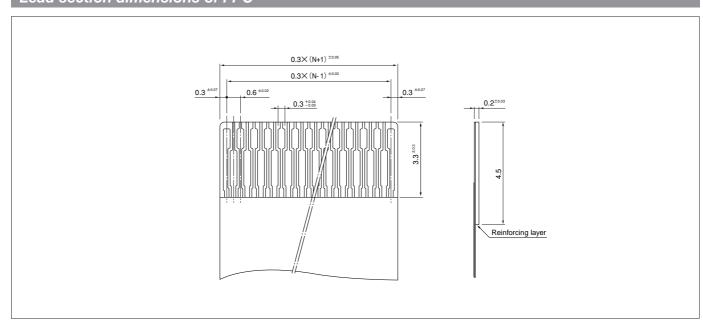
Circuits	Model No.	Dimensions (mm)			Q'ty /
		А	В	С	reel
15	15FXS-RSM1-TF(B)	3.6	4.2	7.0	2,500
19	19FXS-RSM1-TF(B)	4.8	5.4	8.2	2,500
21	21FXS-RSM1-TF(B)	5.4	6.0	8.8	2,500
25	25FXS-RSM1-TF(B)	6.6	7.2	10.0	2,500
33	33FXS-RSM1-TF(B)	9.0	9.6	12.4	2,500
45	45FXS-RSM1-TF(B)	12.6	13.2	16.0	2,500
51	51FXS-RSM1-TF(B)	14.4	15.0	17.8	2,500

#### Material and Finish

Contact: Copper alloy, copper-undercoated, tin-plated (reflow treatment) Housing: Heat resisting resin, UL94V-0 Solder tab: Copper alloy, copper-undercoated, tin-plated (reflow treatment) Cover: Heat resisting resin, UL94V-0 Reinforcing pin: KOVAR Rotary pin: KOVAR

RoHS compliance This product displays (LF)(SN) on a label.

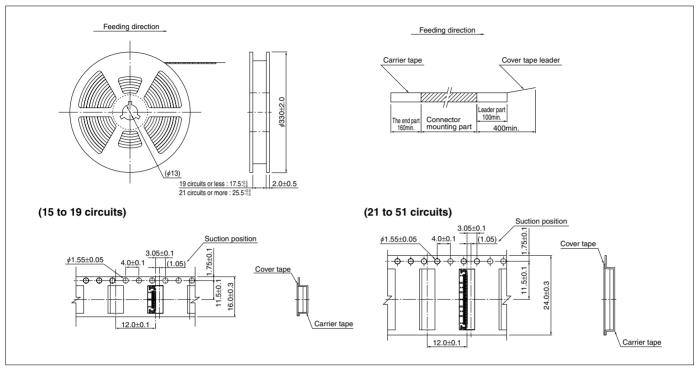
### Lead section dimensions of FPC



Note: N---Number of circuits

# **FXS** CONNECTOR

## Taping specifications -



#### Note:

- 1. Specifications conform to JIS C 0806. The tape width, connector recess dimensions, etc. are determined by the number of circuits and external shape of the connector to be loaded.
- 2. Specifications are subject to change without prior notice.