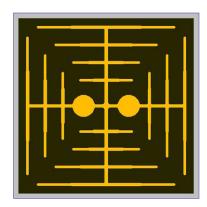


Vishay Semiconductors

Specification of High Power IR Emitting Diode Chip



DESCRIPTION

TS8542VA is a high power infrared, 850 nm surface emitting diode in GaAlAs technology with high radiant power and high speed. Polarity Confoguration is "n-up".

FEATURES

· Package type: chip

• Package form: single chip

• Technology: surface emitter

 Dimensions chip (L x W x H in mm): 1.066 x 1.066 x 0.17

• Peak wavelength: λ = 850 nm

 Compliant to RoHS Directive 2011/65/EU and in accordance to WEEE 2002/96/EC





RoHS

GENERAL INFORMATION

The datasheet is based on Vishay optoelectronics sample testing under certain predetermined and assumed conditions, and is provided for illustration purpose only. Customers are encouraged to perform testing in actual proposed packaged and used conditions. Vishay optoelectronics die products are tested using Vishay optoelectronics based quality assurance procedures and are manufactured using Vishay optoelectronics established processes. Estimates such as those described and set forth in this datasheet for semiconductor die will vary depending on a number of packaging, handling, use, and other factors. Therefore sold die may not perform on an equivalent basis to standard package products.

PRODUCT SUMMARY					
COMPONENT	f _e (mW)	φ (deg)	λ _p (nm)	t _r (ns)	
TS8542VA	350	55	850	15	

Note

• Test condition see table "Basic Characteristics"

ORDERING INFORMATION					
ORDERING CODE	PACKAGING	REMARKS	PACKAGE FORM		
TS8542VA-SF-F	Wafer sawn on foil	MOQ: 5000 pcs	Chip		

Note

· MOQ: minimum order quantity

ABSOLUTE MAXIMUM RATINGS (T _{amb} = 25 °C, unless otherwise specified)					
PARAMETER	TEST CONDITION	SYMBOL	VALUE	UNIT	
Forward current		I _F	1	Α	
Reverse voltage		V_R	5	V	
Surge forward current	t _p = 100 μs	I _{FSM}	5	Α	
Junction temperature		Tj	140	°C	
Storage temperature range chip		T _{stg1}	- 40 to + 125	°C	
Storage temperature range on foil		T _{stg2}	- 20 to + 65	°C	
Temperature during packaging	t _p < 10 s		280	°C	



Vishay Semiconductors

BASIC CHARACTERISTICS (T _{amb} = 25 °C, unless otherwise specified)						
PARAMETER	TEST CONDITION SYMBOL MIN.		TYP.	MAX.	UNIT	
Forward voltage	I _F = 100 mA	V _F		1.3	1.5	V
	I _F = 1 A	V _F		2.0	2.5	V
Radiant power (1)	I _F = 100 mA	фe	32			mW
	I _F = 1000 mA	фе	350			mW
Radiant intensity (2)	I _F = 100 mA	l _e	7.5			mW/sr
Reverse voltage	I _R = 10 μA	V _R	10			V
Angle of half intensity	I _F = 100 mA	φ	50	55	60	deg
Peak wavelength	I _F = 1 A	λρ	830	850	870	nm
Spectral bandwidth	I _F = 1 A	λ _{0.5}		30		nm
Rise time/fall time	$I_F = 1 A$, $R_L = 50 \Omega$	t _r , t _f		15		ns

Notes

- (1) The measurements are based on samples of die which are mounted on a TO-18 gold header without resin coating
- (2) The radiant intensity, Ie, is measured on the geometric axis of the TO-18 header

BASIC CHARACTERISTICS (T_{amb} = 25 °C, unless otherwise specified)

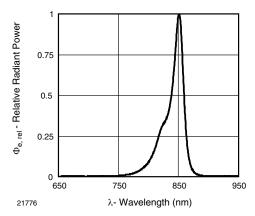


Fig. 1 - Relative Spectral Emission $_{\varphi e \ rel} = f \ (\lambda)$

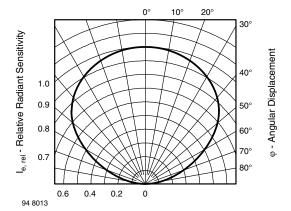


Fig. 2 - Radiant Characteristics

MECHANICAL DIMENSIONS					
PARAMETER	SYMBOL	MIN.	TYP.	MAX.	UNIT
Length of chip edge (x-direction)	L _x		1.066		mm
Length of chip edge (y-direction)	L _y		1.066		mm
Die height	Н		0.17		mm
Diameter of bondpad	d		0.127		mm

ADDITIONAL INFORMATION				
Frontside metallization, anode	Gold alloy			
Backside metallization, cathode	Gold alloy			
Dicing	Sawing			
Die bonding technology	Epoxy bonding			

Note

All chips are checked in accordance with the Vishay Semiconductor, specification of visual inspection FVOV6870.
 The visual inspection shall be made in accordance with the "specification of visual inspection as referenced". The visual inspection of chip backside is performed with stereo microscope with incident light and 40x to 80x magnification.
 The quality inspection (final visual inspection) is performed by production. An additional visual inspection step as special release procedure by QM is not installed.



Vishay Semiconductors

HANDLING AND STORAGE CONDITIONS

- The hermetically sealed shipment lots shall be opened in temperature and moisture controlled cleanroom environment only. It is mandatory to follow the rules for disposition of material that can be hazardous for humans and environment.
- Product must be handled only at ESD safe workstations. Standard ESD precautions and safe work environments are as defined in MIL-HDBK-263.
- Singulated die are not to be handled with tweezers. A vacuum wand with non metallic ESD protected tip should be used.

PACKING

Chips are fixed on adhesive foil. Upon request the foils can be mounted on plastic frame or disco frame. For shipment, the wafers are arranged to stacks and hermetically sealed in plastic bags to ensure protection against environmental influence (humidity and contamination).

Use for recycling reliable operators only. We can help getting in touch with your nearest sales office. By agreement we will take back packing material, if it is sorted. You will have to bear the costs of transport. We will invoice you for any costs incurred for packing material that is returned unsorted or which we are not obliged to accept.



Legal Disclaimer Notice

Vishay

Disclaimer

ALL PRODUCT, PRODUCT SPECIFICATIONS AND DATA ARE SUBJECT TO CHANGE WITHOUT NOTICE TO IMPROVE RELIABILITY, FUNCTION OR DESIGN OR OTHERWISE.

Vishay Intertechnology, Inc., its affiliates, agents, and employees, and all persons acting on its or their behalf (collectively, "Vishay"), disclaim any and all liability for any errors, inaccuracies or incompleteness contained in any datasheet or in any other disclosure relating to any product.

Vishay makes no warranty, representation or guarantee regarding the suitability of the products for any particular purpose or the continuing production of any product. To the maximum extent permitted by applicable law, Vishay disclaims (i) any and all liability arising out of the application or use of any product, (ii) any and all liability, including without limitation special, consequential or incidental damages, and (iii) any and all implied warranties, including warranties of fitness for particular purpose, non-infringement and merchantability.

Statements regarding the suitability of products for certain types of applications are based on Vishay's knowledge of typical requirements that are often placed on Vishay products in generic applications. Such statements are not binding statements about the suitability of products for a particular application. It is the customer's responsibility to validate that a particular product with the properties described in the product specification is suitable for use in a particular application. Parameters provided in datasheets and/or specifications may vary in different applications and performance may vary over time. All operating parameters, including typical parameters, must be validated for each customer application by the customer's technical experts. Product specifications do not expand or otherwise modify Vishay's terms and conditions of purchase, including but not limited to the warranty expressed therein.

Except as expressly indicated in writing, Vishay products are not designed for use in medical, life-saving, or life-sustaining applications or for any other application in which the failure of the Vishay product could result in personal injury or death. Customers using or selling Vishay products not expressly indicated for use in such applications do so at their own risk and agree to fully indemnify and hold Vishay and its distributors harmless from and against any and all claims, liabilities, expenses and damages arising or resulting in connection with such use or sale, including attorneys fees, even if such claim alleges that Vishay or its distributor was negligent regarding the design or manufacture of the part. Please contact authorized Vishay personnel to obtain written terms and conditions regarding products designed for such applications.

No license, express or implied, by estoppel or otherwise, to any intellectual property rights is granted by this document or by any conduct of Vishay. Product names and markings noted herein may be trademarks of their respective owners.

Material Category Policy

Vishay Intertechnology, Inc. hereby certifies that all its products that are identified as RoHS-Compliant fulfill the definitions and restrictions defined under Directive 2011/65/EU of The European Parliament and of the Council of June 8, 2011 on the restriction of the use of certain hazardous substances in electrical and electronic equipment (EEE) - recast, unless otherwise specified as non-compliant.

Please note that some Vishay documentation may still make reference to RoHS Directive 2002/95/EC. We confirm that all the products identified as being compliant to Directive 2002/95/EC conform to Directive 2011/65/EU.