

0.65X0.35mm SMD CHIP LED LAMP (0.2mm Height)

ATTENTION

OBSERVE PRECAUTIONS FOR HANDLING ELECTROSTATIC DISCHARGE SENSITIVE **DEVICES**

Part Number: APG0603RWF-TT-5MAV

White

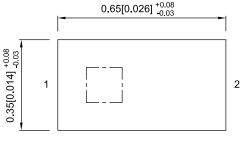
Features


- 0.65mmX0.35mm SMD LED,0.2mm thickness
- Low power consumption.
- Wide viewing angle.
- Compatible with automatic placement equipment.
- Package: 4000pcs / reel.
- Moisture sensitivity level : level 2.
- Low current IF=5mA operating.
- RoHS compliant.

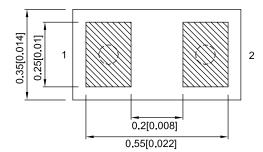
Descriptions

- The source color devices are made with InGaN on SiC substrate Light Emitting Diode.
- Electrostatic discharge and power surge could damage the LEDs.
- It is recommended to use a wrist band or antielectrostatic glove when handling the LEDs.
- All devices, equipments and machineries must be electrically grounded.

Package Dimensions

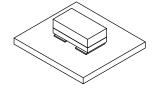












- All dimensions are in millimeters (inches).
 Tolerance is ±0.1(0.004") unless otherwise noted.
- The specifications, characteristics and technical data described in the datasheet are subject to change without prior notice.
 The device has a single mounting surface. The device must be mounted according to the specifications.

SPEC NO: DSAO2867 **REV NO: V.4B DATE: MAY/12/2016** PAGE: 1 OF 6 **APPROVED: Wynec CHECKED: Allen Liu** DRAWN: L.T.Zhang ERP: 1203014741



Selection Guide

Part No.	Emitting Color (Material)	Lens Type	lv (mcd) [2] @ 5mA		Viewing Angle [1]
		-	Min.	Тур.	201/2
APG0603RWF-TT-5MAV	White(InGaN)	Yellow Fluorescent	30	100	135°

Notes:

- $1. \theta 1 / 2$ is the angle from optical centerline where the luminous intensity is 1 / 2 of the optical peak value.
- 2. Luminous intensity / luminous Flux: + / -15%.
- 3. Luminous intensity value is traceable to CIE127-2007 standards.

Electrical / Optical Characteristics at TA=25°C

Symbol	Parameter	Emitting Color	Тур.	Max.	Units	Test Conditions	
VF [1]	Forward Voltage	White	2.9	3.1	V	IF=5mA	
lR	Reverse Current	White		50	uA	VR = 5V	
X [2]	Chromaticity Coordinates	White	0.31				
Y [2]	Chromaticity Coordinates		0.31				

Notes:

- 1. Forward Voltage: + / -0.1V.
- 2. Measurement tolerance of the chromaticity coordinates is ± 0.01 .
- 3. Excess driving current and / or operating temperature higher than recommended conditions may result in severe light degradation or premature failure.

Absolute Maximum Ratings at TA=25°C

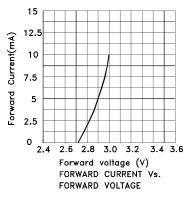
Parameter	Values		
Power dissipation	32	mW	
DC Forward Current	10	mA	
Peak Forward Current [1]	50	mA	
Reverse Voltage	5	V	
Electrostatic Discharge Threshold (HBM)	1000	V	
Operating Temperature -40°C To +85°C			
Storage Temperature	-40°C To +85°C		

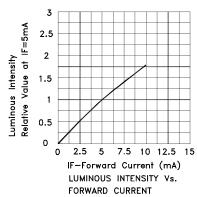
Notes

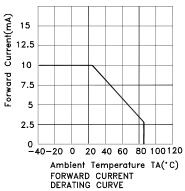
- 1. 1 / 10 Duty Cycle, 0.1ms Pulse Width.
- Relative humidity levels maintained between 40% and 60% in production area are recommended to avoid the build-up of static electricity – Ref JEDEC/JESD625-A and JEDEC/J-STD-033.

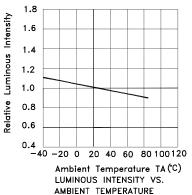
SPEC NO: DSAO2867 REV NO: V.4B DATE: MAY/12/2016 PAGE: 2 OF 6
APPROVED: Wynec CHECKED: Allen Liu DRAWN: L.T.Zhang ERP: 1203014741

White APG0603RWF-TT-5MAV



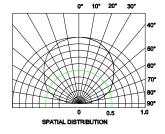






PAGE: 3 OF 6

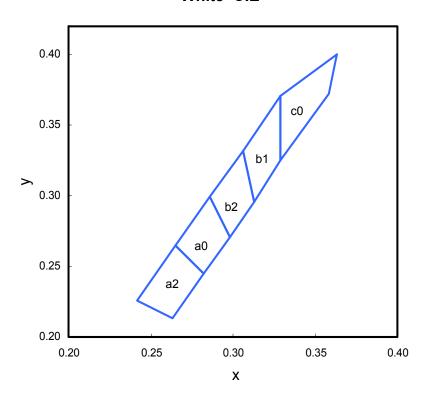
ERP: 1203014741



SPEC NO: DSAO2867 REV NO: V.4B DATE: MAY/12/2016
APPROVED: Wynec CHECKED: Allen Liu DRAWN: L.T.Zhang

APG0603RWF-TT-5MAV





	х	у		х	у		х	у
a2	0.263	0.213	а0	0.282	0.245		0.298	0.271
	0.282	0.245		0.298	0.271	b2	0.313	0.296
	0.265	0.265		0.286	0.299	IJŹ	0.306	0.332
	0.242	0.226		0.265	0.265		0.286	0.299
b1	0.313	0.296	c0	0.329	0.325			
	0.329	0.325		0.358	0.372			
	0.329	0.371		0.363	0.400			
	0.306	0.332		0.329	0.371			

Shipment may contain more than one chromaticity regions.

Orders for single chromaticity region are generally not accepted.

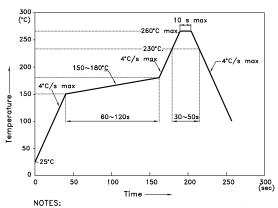
Measurement tolerance of the chromaticity coordinates is ±0.01.

REV NO: V.4B PAGE: 4 OF 6 SPEC NO: DSAO2867 DATE: MAY/12/2016 APPROVED: Wynec **CHECKED: Allen Liu** DRAWN: L.T.Zhang ERP: 1203014741

APG0603RWF-TT-5MAV

Reflow soldering is recommended and the soldering profile is shown below. Other soldering methods are not recommended as they might cause damage to the product.

Reflow Soldering Profile For Lead-free SMT Process.



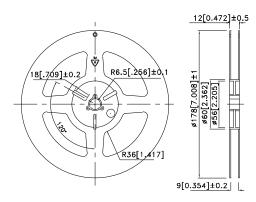
- 1.We recommend the reflow temperature 245°C(+/-5°C).The maximum soldering temperature should be limited to 260°C.
 2.Don't cause stress to the epoxy resin while it is exposed to high temperature.
- 3. Number of reflow process shall be 2 times or less.

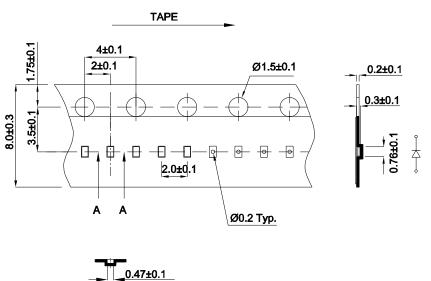
Recommended Soldering Pattern (Units: mm; Tolerance: ± 0.1)

0.2 0.2 0.2 0.2

Tape Dimensions (Units : mm)

Reel Dimension





SPEC NO: DSAO2867 APPROVED: Wynec REV NO: V.4B CHECKED: Allen Liu

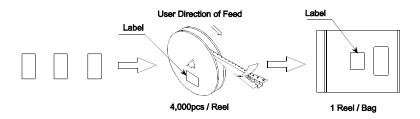
A-A SECTION

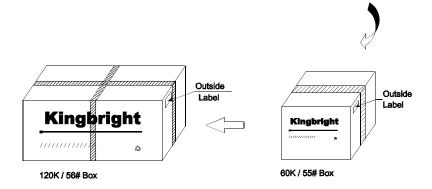
DATE: MAY/12/2016 DRAWN: L.T.Zhang


PAGE: 5 OF 6 ERP: 1203014741

PACKING & LABEL SPECIFICATIONS

APG0603RWF-TT-5MAV







Terms and conditions for the usage of this document

- 1. The information included in this document reflects representative usage scenarios and is intended for technical reference only.
- 2. The part number, type, and specifications mentioned in this document are subject to future change and improvement without notice. Before production usage customer should refer to the latest datasheet for the updated specifications.
- 3. When using the products referenced in this document, please make sure the product is being operated within the environmental and electrical limits specified in the datasheet. If customer usage exceeds the specified limits, Kingbright will not be responsible for any subsequent issues.
- 4. The information in this document applies to typical usage in consumer electronics applications. If customer's application has special reliability requirements or have life-threatening liabilities, such as automotive or medical usage, please consult with Kingbright representative for further assistance.
- 5. The contents and information of this document may not be reproduced or re-transmitted without permission by Kingbright.
- 6. All design applications should refer to Kingbright application notes available at http://www.KingbrightUSA.com/ApplicationNotes

 SPEC NO: DSAO2867
 REV NO: V.4B
 DATE: MAY/12/2016
 PAGE: 6 OF 6

 APPROVED: Wynec
 CHECKED: Allen Liu
 DRAWN: L.T.Zhang
 ERP: 1203014741