

Multilayer Ceramic Chip Capacitors

C3216C0G2J103J160AA



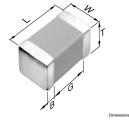






TDK item description C3216C0G2J103JT****

Applications	Commercial Grade Please refer to Part No. <u>CGA5L4C0G2J103J160AA</u> for Automotive use.	
Feature	Mid Voltage (100 to 630V)	
Series	C3216 [EIA 1206]	
Status	Production	



	Size
Length(L)	3.20mm ±0.20mm
Width(W)	1.60mm ±0.20mm
Thickness(T)	1.60mm ±0.20mm
Terminal Width(B)	0.20mm Min.
Terminal Spacing(G)	1.00mm Min.
Recommended Land Pattern (PA)	2.10mm to 2.50mm(Flow Soldering)
necommended Land Fattern (FA)	2.00mm to 2.40mm(Reflow Soldering)
Recommended Land Pattern (PB)	1.10mm to 1.30mm(Flow Soldering)
neconinenced Land Lattern (FB)	1.00mm to 1.20mm(Reflow Soldering)
Recommended Land Pattern (PC)	1.00mm to 1.30mm(Flow Soldering)
Recommended Land Fattern (PC)	1.10mm to 1.60mm(Reflow Soldering)

Electrical Characteristics			
Capacitance	10nF ±5%		
Rated Voltage	630VDC		
Temperature Characteristic	C0G(0±30ppm/°C)		
Q (Min.)	1000		
Insulation Resistance (Min.)	10000ΜΩ		

O ther		
Caldarina Mathad	Wave (Flow)	
Soldering Method	Reflow	
AEC-Q200	No	
Packing	Blister (Plastic)Taping [180mm Reel]	
Package Quantity	2000pcs	

[!] Images are for reference only and show exemplary products. ! This PDF document was created based on the data listed on the TDK Corporation website.

[!] All specifications are subject to change without notice.

C3216C0G2J103J160AA

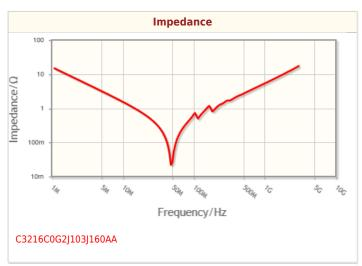




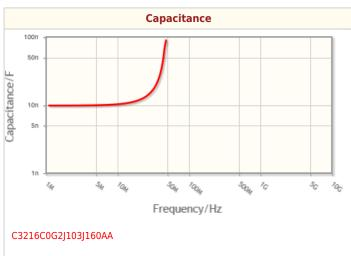


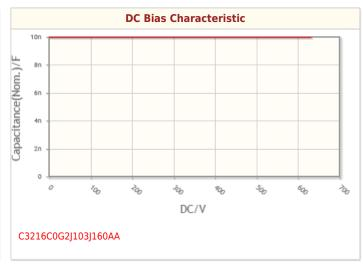


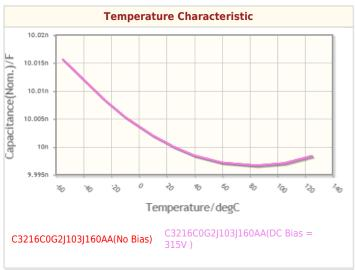
Characteristic Graphs(This is reference data, and does not guarantee the products characteristics.)











[!] Images are for reference only and show exemplary products.

[!] This PDF document was created based on the data listed on the TDK Corporation website.

[!] All specifications are subject to change without notice.

C3216C0G2J103J160AA

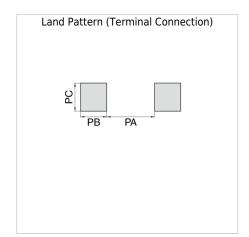








Associated Images



[!] This PDF document was created based on the data listed on the TDK Corporation website.

[!] All specifications are subject to change without notice.