

Ultra fast Boost Rectifier Reverse Voltage 400~600V Forward Current 3A

Features

- · Low forward voltage drop
- Ultra-fast recovery time max 50ns
- Low Qrr and Irm reduces switching losses
- Moisture sensitivity: level 1, per J-STD-020
- Especially suited as boost diode in power factor correctors
- · Qualified by AEC-Q101 standard





SMB(DO-214AA)

Typical Applications

These diodes series are designed especially for use in Power Factor Correction applications as boost diode. Ideally suited for high voltage, high frequency rectification in car inverters, lighting, cellular phone, portable device, power supplies and other consumer applications.

Maximum Ratings (TA = 25 °C unless otherwise noted)				
Parameter	Symbol	SMB340U	SMB360U	Unit
Maximum repetitive peak reverse voltage	VRRM	400	600	V
Maximum RMS voltage	VRMS	280	420	V
Maximum DC blocking voltage	VDC	400	600	V
Maximum average forward rectified current	IF(AV)	3.0		Α
Peak forward surge current 8.3 ms single half sinewave superimposed on rated load	IFSM	125		А
Operating junction and storage temperature range	TJ, TSTG	- 55 to + 150		°C

Electrical Characteristics (TA = 25 °C unless otherwise noted)					
Parameter	Test Conditions	Symbol	SMB340U	SMB360U	Unit
Maximum instantaneous forward voltage	3 A	VF	1.1	1.3	Volts
Maximum DC reverse current at rated DC blocking voltage	TA=25℃	IR I	10		μΑ
	TA=125℃] "` [300		
Maximum reverse recovery time	I _F =0.5A,I _R =1.0A, I _{rr} =0.25A, (RG-1)	t _{rr}	50		nS
	I _{rr} =0.25A, (RG-1)	۲rr			113
Typical junction capacitance	4.0 V, 1 MHz	CJ	3	2	pF
Typical thermal resistance ¹⁾	junction to lead	$R_{\theta JL}$	1	0	
	junction to case	$R_{ heta JC}$	2	2	°C/W
	junction to ambient	$R_{\theta JA}$	3	5	

Notes 1): The thermal resistance from junction to lead, case and ambient, Mounted on P.C.B with 30*30mm copper pad area

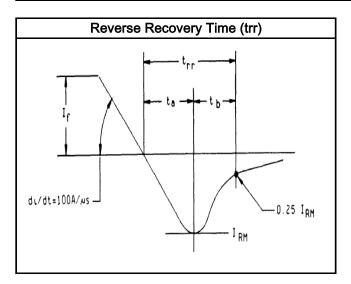


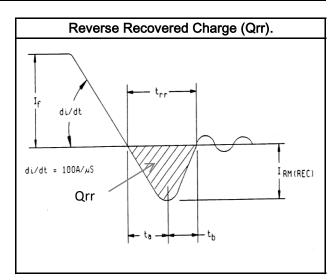
Ultra fast Boost Rectifier Reverse Voltage 400~600V Forward Current 3A

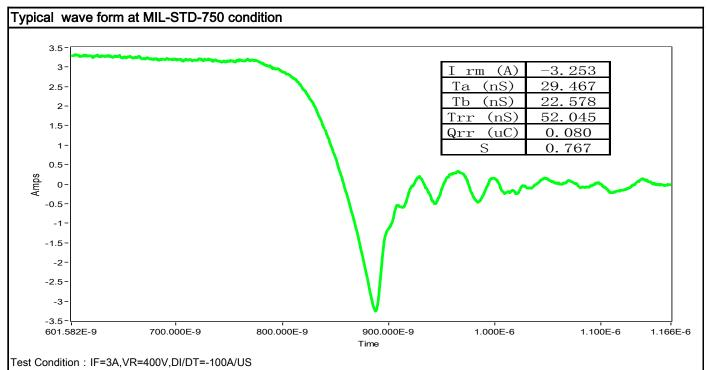
Dynamic Characteristics

(TA = 25 °C unless otherwise noted)

Parameter	Test Conditions	Symbol	Тур.	Max.	Unit
Reverse Recovery time		t _{rr}	52.05	75	
		t _a	29.47	-	nS
	IF=3A,di/dt=-100A/us,	t _b	22.58	-	
Softness Factor	VR=400V,Tj=25℃	S	0.77	-	
Reverse Recovery current		I _{RM}	3.25	5	Α
Reverse Recovery charges		Qrr	80.00	150	nC









Ultra fast Boost Rectifier Reverse Voltage 400~600V Forward Current 3A

Ratings and Characteristics Curves

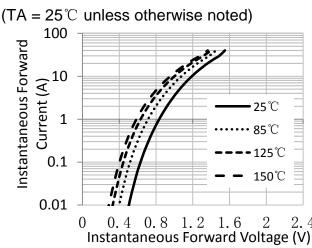


Figure 1. Typical Instantaneous Forward Characteristics (SMB340U)

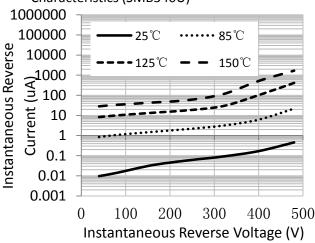


Figure 3. Typical Instantaneous Reverse Characteristics (SMB340U)

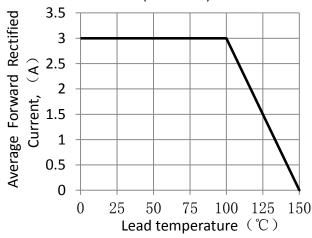


Figure 5. Forward Current Derating Curve

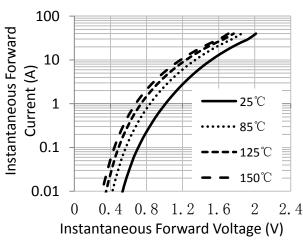


Figure 2. Typical Instantaneous Forward Characteristics (SMB360U)

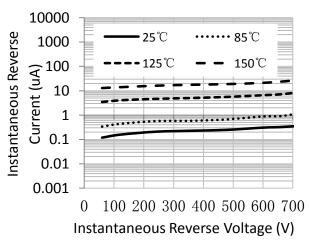


Figure 4. Typical Instantaneous Reverse Characteristics (SMB360U)

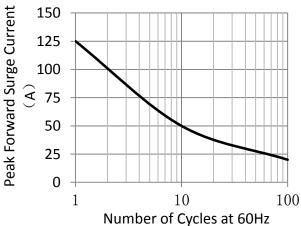


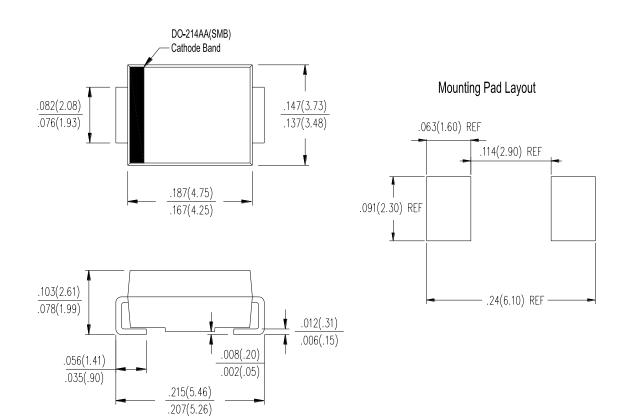
Figure 6.Maximum Non-Repetitive Peak Forward Surge Current



Ultra fast Boost Rectifier Reverse Voltage 400~600V Forward Current 3A

Package Outline Dimensions

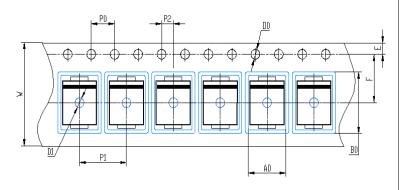
in inches (millimeters)



Packing Information

3000 pcs/Reel, 18 Reels/Box; 12mm Tape, 13" Reel

Tape & Reel Specification



Symbols	SMB (mm)
W	12 ± 0.2
Е	1.75 ± 0.1
F	5.5 ± 0.05
D0	1.5 \pm 0.1
D1	1.50 +0.1/-0
P0	4.0 ± 0.1
P1	8.0 ± 0.1
P2	2.0 ± 0.05
A0	3.95 ± 0.1
В0	5.74 ± 0.1



Ultra fast Boost Rectifier Reverse Voltage 400~600V Forward Current 3A

Disclaimers

These materials are intended as a reference to assist our customers in the selection of the Suzhou Good-Ark product best suited to the customer's application; they do not convey any license under any intellectual property rights, or any other rights, belonging to Suzhou Good-Ark Electronics Co., Ltd.or a third party.

Suzhou Good-Ark Electronics Co., Ltd. assumes no responsibility for any damage, or infringement of any third-party's rights, originating in the use of any product data, diagrams, charts, programs, algorithms, or circuit application examples contained in these materials.

All information contained in these materials, including product data, diagrams, charts, programs and algorithms represents information on products at the time of publication of these materials, and are subject to change by Suzhou Good-Ark Electronics Co., Ltd. without notice due to product improvements or other reasons. It is therefore recommended that customers contact Suzhou Good-Ark Electronics Co., Ltd. or an authorized Suzhou Good-Ark Electronics Co., Ltd. for the latest product information before purchasing a product listed herein. The information described here may contain technical inaccuracies or typographical errors. Suzhou Good-Ark Electronics Co., Ltd. assumes no responsibility for any damage, liability, or other loss rising from these inaccuracies or errors. Please also pay attention to information published by Suzhou Good-Ark Electronics Co., Ltd. by various means, including our website home page. (http://www.goodark.com)

When using any or all of the information contained in these materials, including product data, diagrams, charts, programs, and algorithms, Please be sure to evaluate all information as a total system before making a final decision on the applicability of the information and products. Suzhou Good-Ark Electronics Co., Ltd. assumes no responsibility for any damage, liability or other loss resulting from the information contained herein.

The prior written approval of Suzhou Good-Ark Electronics Co., Ltd. is necessary to reprint or reproduce in whole or in part these materials.

Please contact Suzhou Good-Ark Electronics Co., Ltd. or an authorized distributor for further details on these materials or the products contained herein.